

Slater Investments

Fund Objective

The investment objective of the Slater Growth Fund is to achieve long-term capital growth by investing in attractively priced companies that exhibit superior, sustainable growth potential.

The Fund

Manager Name:	Mark Slater
Launch Date:	30/03/2005
Launch Offer Price:	100.00p
Fund Size:	£634.46m
IA Sector	UK All Companies

Price Information

Single Price:	618.35p
Unit Type	Accumulation
Pricing:	Daily
Charges	
Initial Charge:	None
OCF (includes AMC):	1.55%
AMC:	1.50%

OCF = Ongoing Charges // AMC = Annual Management Charge. Visit our <u>website</u> for a detailed explanation.

Dealing

Frequency:	Daily
Minimum Investment:	£3,000
Subsequent Minimum:	£1,000
Identifiers	

ISIN: GB00B0706C66 SEDOL: B0706C6

Signatory of:

Principles for Responsible Investment **Slater Growth Fund – A Accumulation**

Fund Fact Sheet 31 December 2019

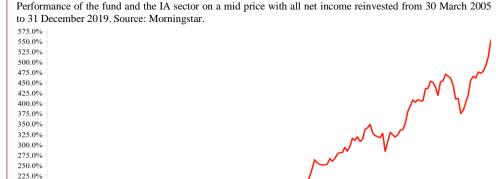




Mark Slater, CIO

Fund Performance

200.0% 175.0% 150.0% 125.0% 100.0% 75.0% 50.0% 25.0% 0.0%





-Slater Growth A Acc

-IA UK All Companies

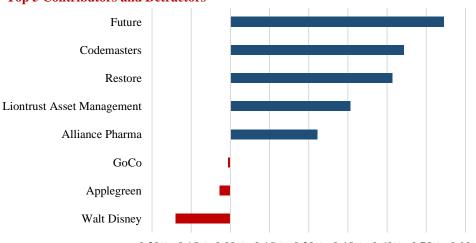
Cumulative Performance

Cumulative performance of the fund and the IA sector on a mid price with all net income reinvested to 31 December 2019. Source: Slater Investments Ltd. and Morningstar.

Period	1m	YTD*	1y	3у	5y	SI**
Fund	+6.75%	+37.58%	+37.58%	+50.27%	+71.52%	+549.60%
IA Sector	+3.75%	+22.37%	+22.37%	+24.00%	+44.18%	+186.13%

*YTD = Year To Date **SI = Since Inception

Top 5 Contributors and Detractors*



 $-0.30\% \ -0.15\% \ 0.00\% \ 0.15\% \ 0.30\% \ 0.45\% \ 0.60\% \ 0.75\% \ 0.90\%$

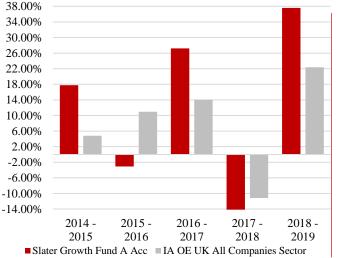
*There were only 3 detractors during the month

Contribution for the period 1 December 2019 to 31 December 2019 on a mid to mid basis using the 16:30 closing prices of stocks. The Fund is priced at midday. Therefore the graph above is only illustrative of where the attribution has come from and should not be regarded as absolute. Source: Slater Investments Ltd.

Please read the risk warning overleaf. Past performance is not necessarily a guide to the future. The value of your investment can go down as well as up; you could receive back less than you have invested.

Discrete Year Performance

Percentages are calculated using the mid price for the year December to December with net income reinvested. Source: Slater Investments Ltd. and Morningstar



Period	Slater Growth Fund A Accumulation	IA OE UK All Companies
31/12/2018 - 31/12/2019	+37.58%	+22.37%
31/12/2017 - 31/12/2018	-14.14%	-11.15%
31/12/2016 - 31/12/2017	+27.21%	+14.05%
31/12/2015 - 31/12/2016	-3.09%	+10.95%
31/12/2014 - 31/12/2015	+17.78%	+4.80%

Top 10 Holdings

All Sectors

Instrument	%	Sector	%	Sector	%
Future	8.42%	Media & Entertainment	15.39%	Insurance	2.89%
Alliance Pharma	4.12%	Pharmaceuticals & Biotechnology	11.15%	Capital Goods	2.29%
Hutchison China	4.02%	Software & Services	10.18%	Materials	2.28%
IWG	3.95%	Commercial & Professional Services	8.90%	Retailing	1.91%
Codemasters	3.85%	Consumer Services	7.93%	Banks	1.25%
CVS	3.69%	Diversified Financials	6.37%	Consumer Durables & Apparel	1.10%
Liontrust Asset Management	3.23%	Real Estate	3.95%	Transportation	0.71%
Restore	3.23%	Health Care Equipment & Services	3.69%	Energy	0.46%
Tesco	2.92%	Food & Staples Retailing	2.92%	Semiconductors & Equipment	0.23%
Prudential	2.89%	1 0		stocks on a mid basis. Source: Slater Investm	ents Ltd.

Contact Details

Slater Investments Limited	To deal in the fund:	General Enquiries:
Nicholas House, 3 Laurence Pountney Hill	JTC Fund Services (UK) Ltd.	Lisa Letham
London, EC4R 0EU	+44 (0) 203 893 1001	+44 (0) 207 220 9365
www.slaterinvestments.com	Slater.dealing@jtcgroup.com	lisa@slaterinvestments.com

Risk Warning: Past performance is not necessarily a guide to the future. The value of investments and the income from them may go down as well as up. Investors may not receive back their original investment. The fund has a concentrated portfolio which means greater exposure to a smaller number of securities than a more diversified portfolio. Charges are not made uniformly throughout the period of the investment. This fund invests in smaller companies and carries a higher degree of risk than funds investing in larger companies. The shares of smaller companies may be less liquid and their performance more volatile over shorter time periods. The fund can also invest in smaller companies listed on the Alternative Investment Market (AIM) which also carry the risks described above. The Fund may invest in derivatives and forward transactions for the reduction of risk or costs, or the generation of additional capital or income with an acceptably low level of risk which is unlikely

to increase the risk profile of the fund significantly. This document is provided for information purposes only and should not be interpreted as investment advice. If you have any doubts as to the suitability of an investment, please consult your financial adviser.

The latest Key Investor Information Document and Prospectus are available free of charge from Slater Investments Ltd. You are required to read the Key Investor Information Document before making an investment. Telephone calls may be recorded. Slater Investments Ltd, which is authorised and regulated by the Financial Conduct Authority, is the manager of the Slater Growth Fund. Slater Investments Ltd address is Nicholas House, 3 Laurence Pountney Hill, London, EC4R 0EU.